Measuring pH in soil

Using MW101 pH Portable Meter with a MA918B/1 pH Electrode

pH is a measure of the activity of the hydrogen ion (H+) in the soil solution. If the concentration of H+ is high, the medium is said to be acid. If it is low, it is said to be alkaline. Most agricultural soils are found between the range of 4 to 10 (when measured in water).

For practical purposes, soil is neutral when pH is between 6 to 8, depending on plant requirements, and it is acidic when pH is less than 6 and alkaline when it is greater than 8.



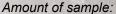




1. Collect samples of soil.

Take samples from a homogeneous area per 1000m². In smaller places it is also suggested to take at least two samples (the more samples, the more accurate the measurement will be).

Don't take samples from soil where are obvious disorders.



Use the same amount of soil for every sample (for example: use identical size sachets)

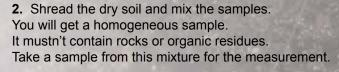


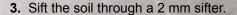
Spot of sample:

General: take the top 5 cm of the ground

Annuals: from 20-40 cm deep Fruits: from 20-60 cm deep

Spread the soil on a paper and let it dry out in a shaded place, or put it into a 40°C oven.





- **4.** Weigh out 1 unit soil (100 g is recommended) and put 2 unit (200 g, 2 dl) destillated water to it.
- **5.** Stir it for 30 seconds. Wait about five minutes.
- **6.** Stir it again then measure the pH of the solution.



0

Ø

0

0

S

11/2

(0





